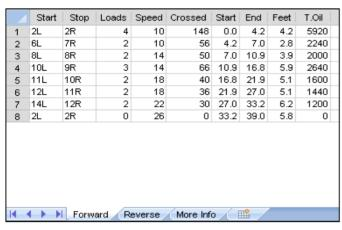


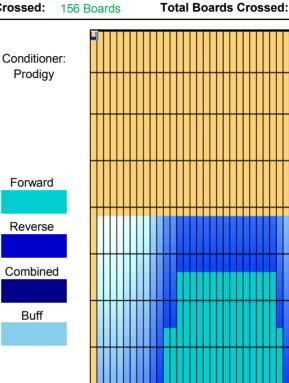
2015-2016 D1 & D2 boys & girls State Championship Lane Pattern



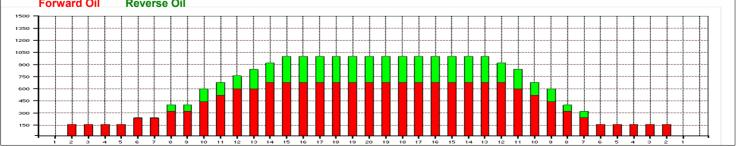
Oil Pattern Distance:39 FeetOil Per Board:40 uLForward Oil Total:17.04 mLReverse Oil Total:6.24 mLVolume Oil Total:23.28 mLForward Boards Crossed:426 BoardsReverse Boards Crossed:156 BoardsTotal Boards Crossed:582 Boards



	Start	Stop	Loads	Speed	Crossed	Start	End	Feet	T.Oil
1	2L	2R	0	30	0	39.0	20.0	-19.0	0
2	15L	13R	2	14	26	20.0	16.1	-3.9	1040
3	13L	11R	2	14	34	16.1	12.2	-3.9	1360
4	10L	9R	2	14	44	12.2	8.3	-3.9	1760
5	8L	7R	2	10	52	8.3	5.5	-2.8	2080
6	2L	2R	0	10	0	5.5	0.0	-5.5	0
1.4	4 6 6						n0 /		
	\mapsto	Forwa	ard 🔃 Ri	everse	More Info		iii 💮		



Item	3L-7L:18L-18R	8L-12L:18L-18R	13L-17L:18L-18R	18L-18R:17R-13R	18L-18R:12R-8R	18L-18R:7R-3R	
Description	Outside Track:Middle	Middle Track:Middle	Inside Track:Middle	Middle: Inside Track	Middle:Middle Track	Middle:Outside Track	
Track Zone Ratio	5.21	1.76	1.05	1	1.45	5.21	
Forward O	il Reverse Oil						
1500							





2011 Women's US Open



55

45

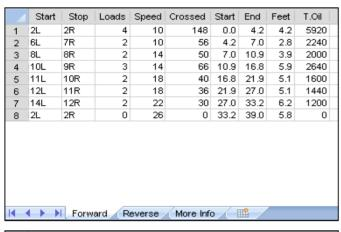
35

25

15

5

Oil Pattern Distance:39 FeetOil Per Board:40 uLForward Oil Total:17.04 mLReverse Oil Total:6.24 mLVolume Oil Total:23.28 mLForward Boards Crossed:426 BoardsReverse Boards Crossed:156 BoardsTotal Boards Crossed:582 Boards



4	Start	Stop	Loads	Speed	Crossed	Start	End	Feet	T.Oil
1	2L	2R	0	30	0	39.0	20.0	-19.0	0
2	15L	13R	2	14	26	20.0	16.1	-3.9	1040
3	13L	11R	2	14	34	16.1	12.2	-3.9	1360
4	10L	9R	2	14	44	12.2	8.3	-3.9	1760
5	8L	7B	2	10	52	8.3	5.5	-2.8	2080
6	2L	2R	0	10	0	5.5	0.0	-5.5	0

Reverse Drop Brush at 30'

Forward Reverse More Info

