

2016 Geelong Youth Cup



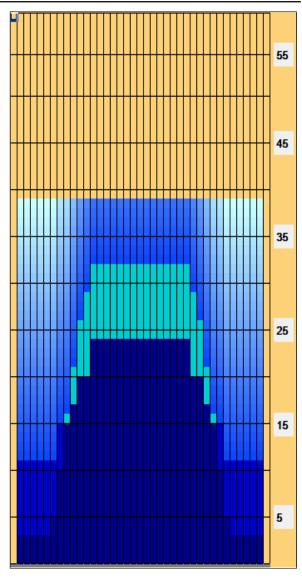
Oil Per Board: Oil Pattern Distance: 39 Feet Reverse Brush Drop: 31 Feet 50 uL **Forward Oil Total:** 17.3 mL **Reverse Oil Total:** 7.1 mL **Volume Oil Total:** 24.4 mL Forward Boards Crossed: 346 Boards 142 Boards 488 Boards **Reverse Boards Crossed: Total Boards Crossed:**

1 2L 2R 3 14 111 0.0 3.9 3.9 5550 2 7L 7R 1 14 27 3.9 5.8 1.9 1350 3 8L 8R 2 18 50 5.8 10.9 5.1 2500 4 9L 9R 2 18 46 10.9 16.0 5.1 2300 5 10L 10R 2 18 42 16.0 21.1 5.1 2100 6 11L 11R 2 18 38 21.1 26.2 5.1 1900 7 12L 12R 1 22 15 29.3 32.4 3.1 750 8 13L 13R 1 22 15 29.3 32.4 3.1 750 9 2L 2R 0 30 0 32.4 39.0 6.6 0		Start	Stop	Loads	Speed	Crossed	Start	End	Feet	T.Oil
3 8L 8R 2 18 50 5.8 10.9 5.1 2500 4 9L 9R 2 18 46 10.9 16.0 5.1 2300 5 10L 10R 2 18 42 16.0 21.1 5.1 2100 6 11L 11R 2 18 38 21.1 26.2 5.1 1900 7 12L 12R 1 22 17 26.2 29.3 3.1 850 8 13L 13R 1 22 15 29.3 32.4 3.1 750	1	2L	2R	3	14	111	0.0	3.9	3.9	5550
4 9L 9R 2 18 46 10.9 16.0 5.1 2300 5 10L 10R 2 18 42 16.0 21.1 5.1 2100 6 11L 11R 2 18 38 21.1 26.2 5.1 1900 7 12L 12R 1 22 17 26.2 29.3 3.1 850 8 13L 13R 1 22 15 29.3 32.4 3.1 750	2	7L	7R	1	14	27	3.9	5.8	1.9	1350
5 10L 10R 2 18 42 16.0 21.1 5.1 2100 6 11L 11R 2 18 38 21.1 26.2 5.1 1900 7 12L 12R 1 22 17 26.2 29.3 3.1 850 8 13L 13R 1 22 15 29.3 32.4 3.1 750	3	8L	8R	2	18	50	5.8	10.9	5.1	2500
6 11L 11R 2 18 38 21.1 26.2 5.1 1900 7 12L 12R 1 22 17 26.2 29.3 3.1 850 8 13L 13R 1 22 15 29.3 32.4 3.1 750	4	9L	9R	2	18	46	10.9	16.0	5.1	2300
7 12L 12R 1 22 17 26.2 29.3 3.1 850 8 13L 13R 1 22 15 29.3 32.4 3.1 750	5	10L	10R	2	18	42	16.0	21.1	5.1	2100
8 13L 13R 1 22 15 29.3 32.4 3.1 750	6	11L	11R	2	18	38	21.1	26.2	5.1	1900
	7	12L	12R	1	22	17	26.2	29.3	3.1	850
9 2L 2R 0 30 0 32.4 39.0 6.6 0	8	13L	13R	1	22	15	29.3	32.4	3.1	750
	9	2L	2R	0	30	0	32.4	39.0	6.6	0

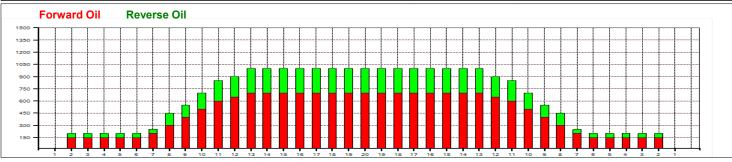
	Start	Stop	Loads	Speed	Crossed	Start	End	Feet	T.Oil
1	2L	2R	0	30	0	39.0	24.0	-15.0	0
2	13L	13R	1	26	15	24.0	20.4	-3.6	750
3	11L	11R	1	22	19	20.4	17.3	-3.1	950
4	10L	10R	1	18	21	17.3	14.8	-2.5	1050
5	8L	8R	2	14	50	14.8	10.9	-3.9	2500
6	2L	2R	1	14	37	10.9	9.0	-1.9	1850
7	2L	2R	0	10	0	9.0	0.0	-9.0	0

Conditioner: Type In or Select One TransferType: Type In or Select One





	Item	3L-7L:18L-18R	8L-12L:18L-18R	13L-17L:18L-18R	18L-18R:17R-13R	18L-18R:12R-8R	18L-18R:7R-3R
	Description	Outside Track:Middle	Middle Track:Middle	Inside Track:Middle	MIddle: Inside Track	Middle:Middle Track	Middle:Outside Track
•	Track Zone Ratio	4.76	1.45	1	1	1.45	4.76

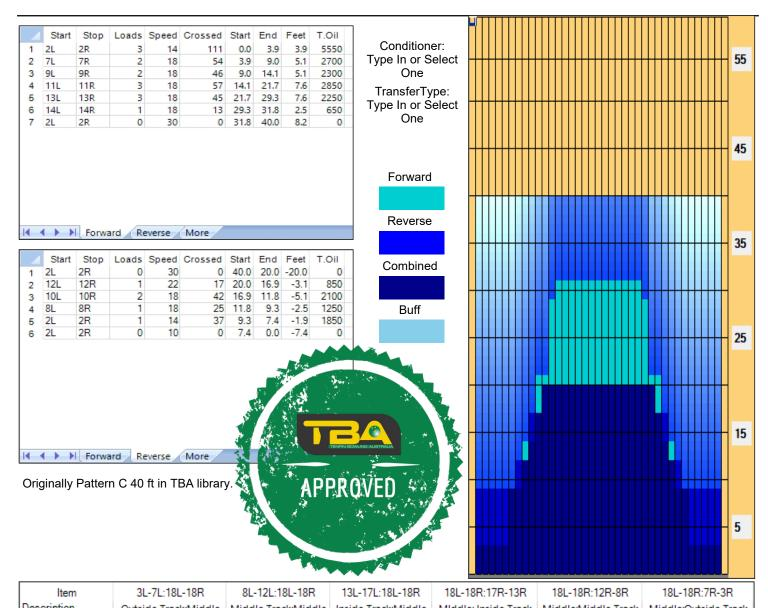




2018 FOW Ladies Classic



Oil Pattern Distance: 40 Feet **Reverse Brush Drop:** 30 Feet Oil Per Board: 50 uL 22.35 mL 16.3 mL 6.05 mL **Forward Oil Total: Reverse Oil Total: Volume Oil Total:** Forward Boards Crossed: 326 Boards Reverse Boards Crossed: 121 Boards **Total Boards Crossed:** 447 Boards



Jescription	Outside Track:Middle	Middle Track:Middle	Inside Track:Middle	Middle: Inside Track	Middle:Middle Track	Middle:Outside Track
rack Zone Ratio	4.32	1.7	1.01	1.01	1.7	4.32
Forward O	il Reverse Oil	10 11 12 13 14 15 1	6 17 18 19 20 19 18	3 17 16 15 14 13 12 1	11 10 9 8 7 6 5	4 3 2 1 0
1500	Ĭ 	 		1 1 1 1 1	 	-
1350	+					
1200	 -					
1050	 					
900			}	<mark> - - - </mark>		
750		 <u> -</u> -			<u> </u>	
600		<u></u> 	 		-	
450		╌ <mark>╟╌╢╌╢╌╢</mark> ╌╢┼╢┼╢╌╢	 			
300 -	╎┈╎┈╎┈╎┈ ┢╌ <mark>┇</mark>	<mark></mark>	<u> </u>			
150	▆▗▆▗▆▗▊▗▊▗▋				█▞▊▞▊▞▊▞ 	
ا ا ا						



2021 Tenpin Sport Australia

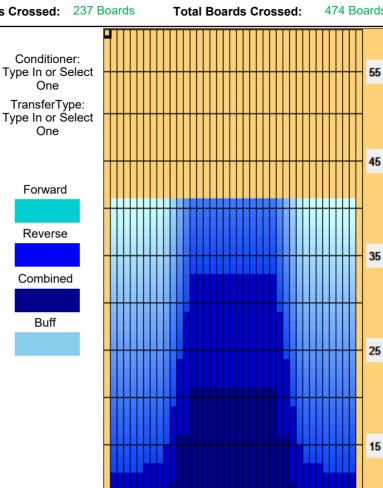


5

36 Feet Oil Pattern Distance: 41 Feet **Reverse Brush Drop:** Oil Per Board: 50 uL 11.85 mL 11.85 mL 23.7 mL **Forward Oil Total: Reverse Oil Total: Volume Oil Total:** Forward Boards Crossed: 237 Boards 237 Boards 474 Boards **Reverse Boards Crossed: Total Boards Crossed:**

2 9L 9R 2 14 46 1.9 5.8 3.9 2300 3 11L 11R 3 14 57 5.8 11.7 5.9 2850 4 12L 12R 2 18 34 11.7 16.8 5.1 1700 5 14L 14R 2 18 26 16.8 21.9 5.1 1300 6 2L 2R 0 22 0 21.9 26.0 4.1 0 7 2L 2R 0 26 0 26.0 35.0 9.0 0	4	Start	Stop	Loads	Speed	Crossed	Start	End	Feet	T.Oil
3 11L 11R 3 14 57 5.8 11.7 5.9 2850 4 12L 12R 2 18 34 11.7 16.8 5.1 1700 5 14L 14R 2 18 26 16.8 21.9 5.1 1300 6 2L 2R 0 22 0 21.9 26.0 4.1 0 7 2L 2R 0 26 0 26.0 35.0 9.0 0	1	2L	2R	2	14	74	0.0	1.9	1.9	3700
4 12L 12R 2 18 34 11.7 16.8 5.1 1700 5 14L 14R 2 18 26 16.8 21.9 5.1 1300 6 2L 2R 0 22 0 21.9 26.0 4.1 0 7 2L 2R 0 26 0 26.0 35.0 9.0 0	2	9L	9R	2	14	46	1.9	5.8	3.9	2300
5 14L 14R 2 18 26 16.8 21.9 5.1 1300 6 2L 2R 0 22 0 21.9 26.0 4.1 0 7 2L 2R 0 26 0 26.0 35.0 9.0 0	3	11L	11R	3	14	57	5.8	11.7	5.9	2850
6 2L 2R 0 22 0 21.9 26.0 4.1 0 7 2L 2R 0 26 0 26.0 35.0 9.0 0	4	12L	12R	2	18	34	11.7	16.8	5.1	1700
7 2L 2R 0 26 0 26.0 35.0 9.0 0	5	14L	14R	2	18	26	16.8	21.9	5.1	1300
22 21 0 20 0 2010 3510 510 0	6	2L	2R	0	22	0	21.9	26.0	4.1	0
8 2L 2R 0 30 0 35.0 41.0 6.0 0	7	2L	2R	0	26	0	26.0	35.0	9.0	0
	8	2L	2R	0	30	0	35.0	41.0	6.0	0
	0	ZL	2K	0	30	0	35.0	41.0	6.0	(

	Start Stop Loads Speed Crossed Start End Feet T.Oil											
1												
2	14L	14R	1	26	13	33.0	29.4	-3.6	650			
3	13L	13R	2	18	30	29.4	24.3	-5.1	1500			
4	122 121 2 10 21 210 102											
5												
6	6 10L 10R 1 14 21 15.3 13.4 -1.9 1050											
7	7 7L 7R 1 14 27 13.4 11.5 -1.9 1350											
8	8 2L 2R 2 14 74 11.5 7.6 -3.9 3700											
9	9 2L 2R 0 10 0 7.6 0.0 -7.6 0											



Item	3L-7L:18L-18R	8L-12L:18L-18R	13L-17L:18L-18R	18L-18R:17R-13R	18L-18R:12R-8R	18L-18R:7R-3R
Description	Outside Track:Middle	Middle Track:Middle	Inside Track:Middle	MIddle: Inside Track	Middle:Middle Track	Middle:Outside Track
Track Zone Ratio	5.24	2.2	1.03	1.03	2.2	5.24

