

2L

13L

11L

2 15L

4

5

6 7L

7 2L

8 2L

2R

13R

12R

11R

7R

2R

0

30

22

18

18

18

14

14

14

0 41.0

13 30.0

38 21.8

27 14.2

32 26.9

16.7

0 10.4

37 12.3 10.4

30.0 -11.0

-3.1

-5.1

-5.1

-2.5

-1.9

-1.9

0.0 -10.4

26.9

21.8

16.7

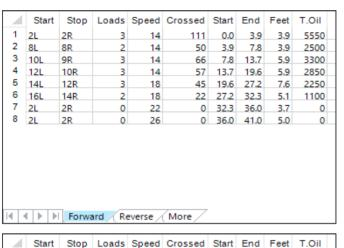
14.2

12.3

Kegel Challenge Series - BEATEN PATH V2 - 5741



Oil Pattern Distance: 41 Feet 36 Feet Reverse Brush Drop: Oil Per Board: 50 uL 17.55 mL 8.5 mL Forward Oil Total: **Reverse Oil Total: Volume Oil Total:** 26.05 mL Forward Boards Crossed: 351 Boards **Reverse Boards Crossed:** 170 Boards **Total Boards Crossed:** 521 Boards

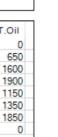


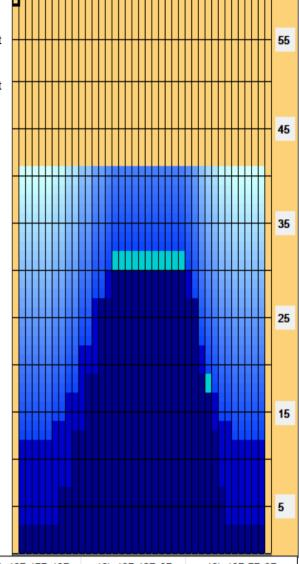
Conditioner: Type In or Select One TransferType: Type In or Select One
Forward

Reverse

Combined

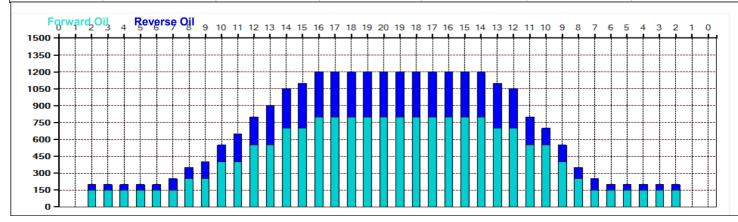
Buff





BEATEN PATH - 4541 This 41 foot pattern is much like the MIDDLE ROAD but two feet longer. Because of this added length, the options of attack will be a little more limited and the pattern will usually play where the most worn or highest friction part of the lane surface is. The players who excel in reading the lanes will easily find the BEATEN PATH and make this pattern look relatively easy. If you veer too far off the BEATEN PATH, it will play more difficult.

Item	3L-7L:18L-18R	8L-12L:18L-18R	13L-17L:18L-18R	18L-18R:17R-13R	18L-18R:12R-8R	18L-18R:7R-3R
Description	Outside Track:Middle	Middle Track:Middle	Inside Track:Middle	MIddle: Inside Track	Middle:Middle Track	Middle:Outside Track
Track Zone Ratio	5.71	2.18	1.1	1.02	1.74	5.71

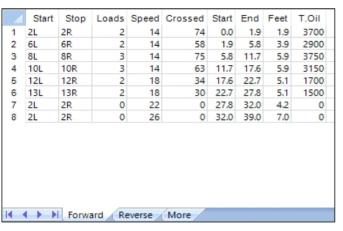




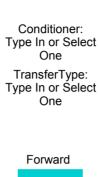
TUNGSTEN 5239 Element C-Series




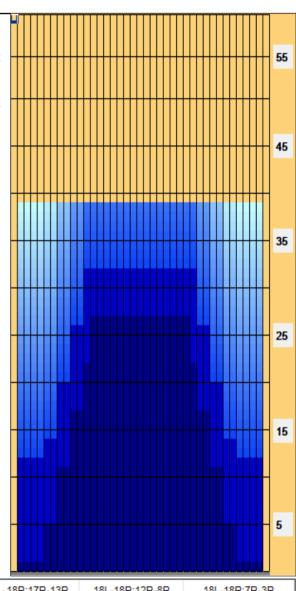
39 Feet Oil Pattern Distance: 39 Feet **Reverse Brush Drop:** Oil Per Board: 50 uL 16.7 mL 9.6 mL 26.3 mL **Forward Oil Total: Reverse Oil Total: Volume Oil Total:** Reverse Boards Crossed: 192 Boards 526 Boards Forward Boards Crossed: 334 Boards **Total Boards Crossed:**



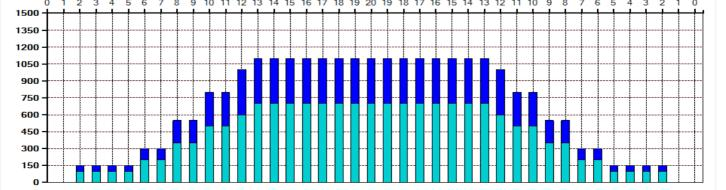
	Start	Stop	Loads	Speed	Crossed	Start	End	Feet	T.Oil
1	2L	2R	0	30	0	39.0	32.0	-7.0	0
2	12L	12R	2	22	34	32.0	25.8	-6.2	1700
3	10L	10R	2	22	42	25.8	19.6	-6.2	2100
4	8L	8R	2	18	50	19.6	14.5	-5.1	2500
5	6L	6R	1	18	29	14.5	12.0	-2.5	1450
6	2L	2R	1	18	37	12.0	9.5	-2.5	1850
7	2L	2R	0	14	0	9.5	0.0	-9.5	0







It Descripti	tem ion			Ou				18R Mid		. N		L-12 dle									18L ck:N		-		18l Mld	_			-		: 1				:12F						R:7 utsi			ck
Track Zo	ne F	Ratio	0			5.2	4						1.4	9						1							1							1.4	19					5	.24			
F	orv		d O		Rev		se	Oil	9	10	11	1 12	2 1:	3 14	1 1	5 1	6	17	18	19	20	19	18	3 1	7 1	6	15	14	13	12	11	10	9	8	7	6	5	4	3	2	1	0		
1500	Ť	Ť	Ť	Ī	Ť	Ť	Ť	Ť	Ť	Ť	Ť	\dashv				Ť	Ĭ	Ť	Ť	Ť	Ť				H	Ť	Ť	Ť	Ť	Ť	Ť	Ť	Ť	Ť	1	Ť	Ĭ	İ	Ť	Ť	Ť	Ť	1	
1350 1200	1		-	ļ	 -	-		_		1	_	_				ļ	ļ.,	-		1	#						ļ	1	-		1	1	_		_			 ļ	‡	-			-	

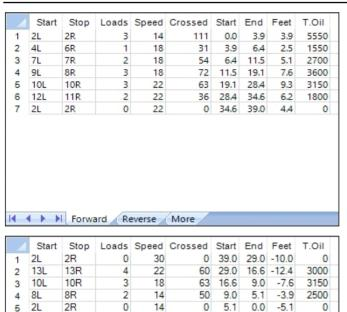




2016 Indianapolis Fall Classic




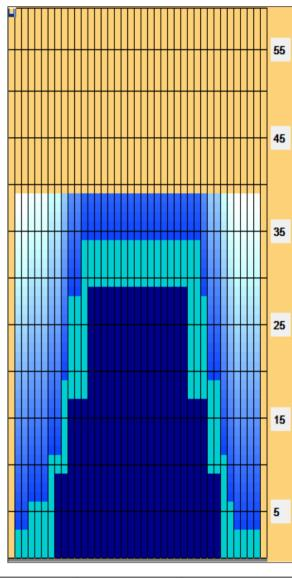
Oil Pattern Distance: 39 Feet **Reverse Brush Drop:** 39 Feet Oil Per Board: 50 uL **Forward Oil Total:** 18.35 mL 8.65 mL **Reverse Oil Total: Volume Oil Total:** 27 mL Forward Boards Crossed: 367 Boards 540 Boards Reverse Boards Crossed: 173 Boards **Total Boards Crossed:**



Conditioner: Type In or Select One
TransferType: Type In or Select One

Forward





Item	3L-7L:18L-18R	8L-12L:18L-18R	13L-17L:18L-18R	18L-18R:17R-13R	18L-18R:12R-8R	18L-18R:7R-3R
Description	Outside Track:Middle	Middle Track:Middle	Inside Track:Middle	Mlddle: Inside Track	Middle:Middle Track	Middle:Outside Track
Track Zone Ratio	5.48	1.6	1	1	1.49	6.05

